

## Track & Door Accessories

JAMB LATCH 7" W/SNUGGER DMIW600





**CENTER LATCH** 

**DMIW610** 



**STAY ROLLER** 

**DMIW800** 





DOOR PULL & DOOR PULL WHITE DMIW503 & DMIW503W





DOOR BINDER / STOP

**DMIW540** 



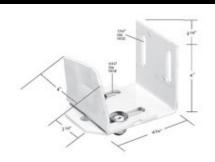




# Track & Door Accessories

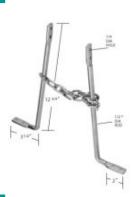
### SINGLE BINDER / STOP DMIW545



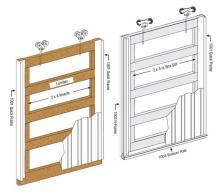


CHAIN SNUGGER DMIW900





#### **DOOR SYSTEMS**



#### 1-1/2" Sliding Door Systems

**DMIW1001** White Aluminum Quick Frame - Made in the U.S.A. Lumber fit for standard 2 x 4 or 2 x 6 and provides smooth, safe sides for door openings. Packaged in pieces, bundled per order, available in 8, 10, 12, 14, and 16' lengths.



**DMIW1002 White Aluminum H Frame - Made in the U.S.A. - D**esigned for use with bi-parting doors, provides concealed mating between units covering both door edges. Packaged in pieces, bundled per order, available in 8, 10, 12, 14, & 16' lengths



**DMIW1003 White Aluminum Bottom Rail - Made in the U.S.A.** Mounts to bottom of door and accepts the #64 rail guide to firmly anchor and guide door along building during operation. Available in 8, 10, 12, 14, 16, 18, and 20' lengths.



**DMIW1005 White Aluminum Bottom Rail - Made in the U.S.A.** Mounts on face of wood bottom rail and provides a smooth surface for a stay roller. Available in 8, 10, 12, 14, 16, 18, and 20'



**DMIW2004** Galvanized Steel Girt - Made in the U.S.A. 20 ga Galvanized steel (1-1/2" x 3-1/2" lock seamtube). Can be used in place of wood horizontal girts to eliminate warping, bowing, and cracking of door panels. Special order 6' up to 20'

